
Expanding Ukraine's Exports through the Generalized System of Preferences (GSP) Program



Aimee Larsen

Office of the U.S. Trade Representative Executive Office of the President March 2016

Presentation Summary

Overview of the U.S. GSP Program

Ukraine's GSP exports to the U.S.

How to increase Ukraine's use of duty-free opportunities

GSP Program

- Enhanced access to U.S. market
- Provides duty-free treatment for about 3,500
 products from Ukraine and 121 other countries
- \$17.4 billion in total U.S. GSP imports (2015)
- GSP program authorized through December 2017



GSP Program: Eligible Products

Eligible

- Many manufactured items & inputs
- Jewelry
- Many agricultural products
- Chemicals
- Minerals
- Marble
- Carpets

Ineligible

- Most textiles & apparel
- Watches
- Footwear
- Some gloves & leather goods



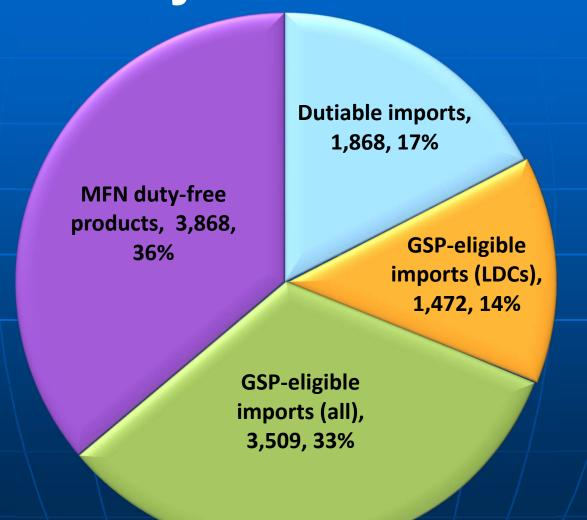


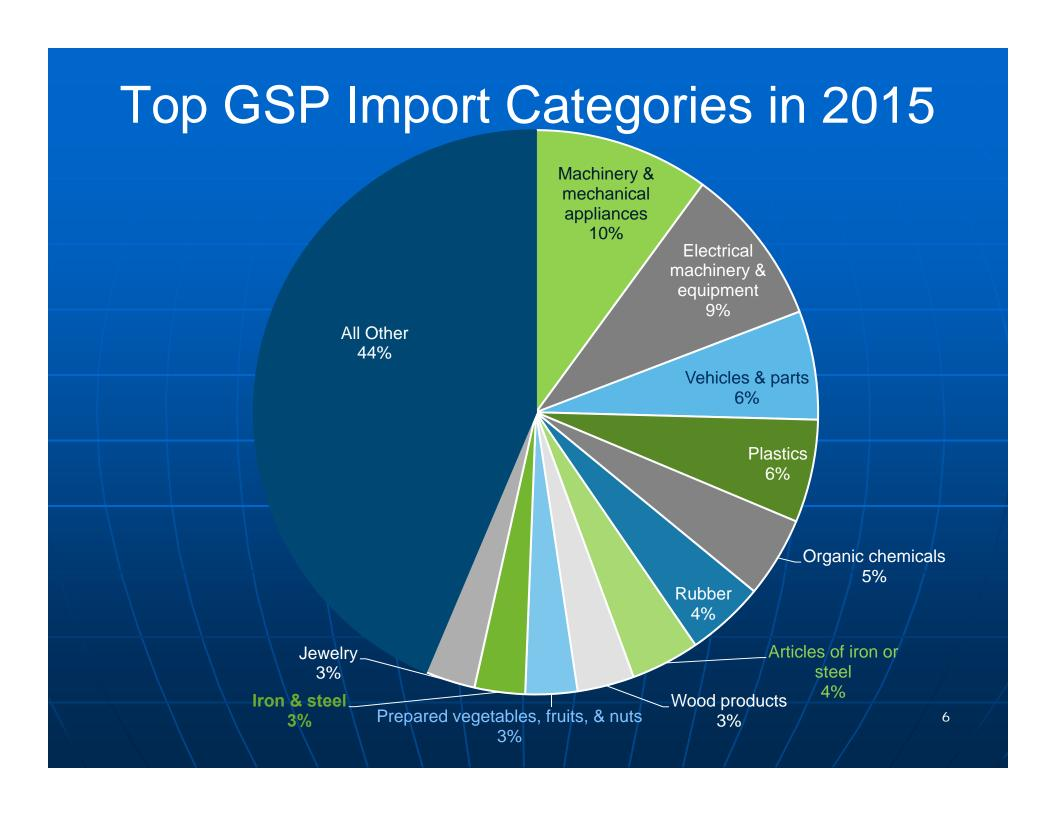






How many products are eligible for GSP duty-free treatment?





U.S. and Ukraine: 2015 Trade

U.S. imports from Ukraine: \$839 million

GSP imports: \$41 million (5% of total imports)

Overall GSP utilization rate: 28%

Top GSP imports from Ukraine in 2015

HTSUS & Product description	MFN tariff	Total GSP Value (1,000 USD)
2804.29.00: Rare gases, other than argon	3.7%	\$12,145
8607.19.03: Parts of railway/tramway locomotives/rolling stock, axles	0.4%	\$3,875
4409.29.05: Nonconiferous wood continuously shaped along any of its ends, whether or not also continuously shaped along any its edges or faces	3.2%	\$3,348
3206.11.00: Pigments & preparations based on titanium dioxide containing 80 percent or more by weight off titanium dioxide	6%	\$3,028
1806.90.90: Chocolate and preps w/cocoa, nesoi, not put up for retail sale	6%	\$1,880

How to Qualify for Duty-Free Treatment under GSP

- Must be a GSP-eligible product
- Must be a product or growth of Ukraine
 - If using non-Ukrainian inputs, local content & processing must be ≥ 35% of the value
 - Must import directly into the U.S. w/o entering commerce of another country
- Benefit must be claimed by importer
 - Keep production/accounting records to assist importer to verify GSP claim

Is my product eligible for dutyfree treatment under GSP?

The easiest way to find out is to go to:

http://dataweb.usitc.gov/scripts/tariff_current.asp

List of GSP-eligible products at:

• https://ustr.gov/issue-areas/trade-development/preference-programs/generalized-system-preferences-gsp/gsp-program-i-0

→ C A



€ 53 (

Go to: http://dataweb.usitc.gov/scripts/tariff_current.asp



United States International Trade Commission

USITC Home > DataWeb > USITC Tariff Database

Contact US

DataWeb Assistance

Tariff and Trade DataWeb

- Trade DataWeb Login
- DataWeb FAQ
- DataWeb How To

Classification Systems

- Tariff Search Tool
- Classification Systems
- Commodity Translation Wizard
- Description Lookup

Trade Data Reports

:: 2016 U.S. Tariff and Trade Data for a specific product

Tariff data current through February 25, 2016. This site includes planned staged tariff reductions (where applicable) and 3-year (plus year-to-date) import data!

Enter either the *first part* of an HTS category number up to 8 digits--e.g., "8501" or "850110"--, or *any part* of a product description--e.g., "bovine", or "articho"--(*without* the "quotes"!) The search is not case-sensitive, so the results for "Bovine" will be the same as for "BoVinE"

Pigments

List_items

User note: While the USITC is is hes the HTS, the U.S. Custon Service interprets it. Contact the Customs offices with questions about how potent importations should be classified

In the brief item descriptions, the abbreviation "NESOI" means not other specified or included.

1. Type the name of your product

2. Click the "List items" button







fi & bttps://dataweb.usitc.gov/scripts/tariff_current.asp



United States International Trade Commission

USITC Home > DataWeb > USITC Tariff Database

Contact US

DataWeb Assistance

Now select ONE item for which you want tariff and trade information Click the "Detail" button when you have made your selection

Detail Dutton when you have made your selection

2. Click the "Detail" button

Tariff and Trade DataWeb

- Trade DataWeb Login
- DataWeb FAQ
- DataWeb How To

Classification Systems

- Tariff Search Tool
- Classification Systems
- Commodity Translation Wizard
- Description Lookup

1. Choose your product from the list

ca ohic Regions Country

AVE Duties 1891-2015

- 32041540 Vat dyes (incl. those usable as pigments) and preparations based thereon, described in add. U.S. note 3 to sec. VI (Begin Effect Date: 10/31/2012)
- 32041580 Vat dyes (including those usable in that state as pigments) and preparations based thereon, nesoi (Begin Effect Date: 10/31/2012)
- 32041704 Pigments and preparations based thereon, pigment black 1, and other specified pigments, nesoi (Begin Effect Date: 01/01/2016)
- 32041740 Pigments and preparations based thereon, isoindoline red pigment; pigment red 242, 245; pigment vellow 155, 183, nesoi (Begin Effect Date: 01/01/1995)
- 32041760 Pigments and preparations based thereon, products described in add'l U.S. note 3 to section VI, nesoi (Begin Effect Date: 01/01/2016)
 - 32041790 Other pigments and preparations based thereon, nesoi (Begin Effect Date: 01/01/2016)
 - 32061100 Pigments & preparations based on titanium dioxide containing 80 percent or more by weight off titanium dioxide calculated on the dry weight (Begin Effect Date: 10/31/2012)
- 32061900 Pigments and preparations based on titanium dioxide, nesoi (Begin Effect Date: 10/31/2012)
- 32062000 Pigments and preparations based on chromium compounds (Begin Effect Date: 10/31/2012)
- 32064200 Lithopone and other pigments and preparations based on zinc sulfide (Begin Effect Date: 10/31/2012)
- 32064910 Concentrated dispersions of pigments in plastics materials (Begin Effect Date: 10/31/2012)

Tariff Database

- → HTS Online Reference Tool
- Tariff Database
- Tariff Programs

USITC Home > DataWeb > USITC Tariff Database

Contact US

DataWeb Assistance

Tariff and Trade DataWeb

- Trade DataWeb Login
- DataWeb FAQ
- DataWeb How To

Classification Systems

- Tariff Search Tool
- Classification Systems
- Commodity Translation Wizard
- Description Lookup

Trade Data Reports

- Graphs of Trends
- Sub-Saharan Africa
- Trade by Geographic Regions
- Trade by Partner Country
- AVE Duties 1891-2015

Tariff Database

- HTS Online Reference Tool
- Tariff Database
- Tariff Programs
- ▶ Tariff DataBase Tables 1997-2016
- Future Tariffs Lookup
- World Tariff Sources

Other External Links

- Customs Rulings (CROSS)
- Order Data from Census
- Schedule B for Exports
- International Trade Data System

2016 U.S. Tariff and Trade Data for a specific product

2016 Tariff and Most Recent Annual U.S. Import Information

l	HTS Number	32061100
	Brief Description	Pigments & preparations based on titanium dioxide containing 80 percent or more by weight off titanium dioxide calculated on the dry weight
ı	Customs value of	recent U.S. imports for consumption

Click for more detail on imports by source country or imports by tariff program or imports by U.S. Customs district of entry or imports by statistical suffix (HTS10)

2015 imports (thousand dollars) \$ 403,631.4

Tariff Treatment

Beginning Effective Date (most recent date <i>any</i> part of this HTS item's tariff treatment changed)	10/31/2012
Ending Effective Date (date <i>any</i> part of this HTS item is next scheduled for tariff treatment change)	12/31/2050
1st Unit of Quantity (Q1)	Kilograms
2nd Unit of Quantity (Q2)	

Ad Valorem

Ī	MFN Text Rate	6%				
	Duty calculation	(Ad Valorem Rate) times (Value)				

2016 Normal Trade Relations (NTR) duty rate (formerly known as the Most Favored Nation (MFN) duty rate)

6% (percent of value) component Specific (per unit)

component Other duty \$0

component Binding Status Bound in World Trade (

COL2 Text Rate Duty calculation (Ad Valorem Rate) time

"Column 2" (non-NTR) duty rate (Applies to imports from a small number of countries that do not enjoy NTR duty status)

Ad Valorem (percent of value) 30% component

Specific (per unit) \$0 component Other duty

Check if code

"A" is listed for

your product

Preferential (duty-free or reduced rate) tariff program applicability to this HTS item

GSP (Generalized System of Preferences)

Status Countries Excluded from GSP eligibility on this item

component



USITC Home > DataWeb > USITC Tariff Database

ation Wizard

More detail can
be found by
clicking on the
links here.
For example,
click on
"imports by
source

country"

2016 U.S. Tariff and Trade Data for a specific product

	2016 Tariff and Most Recent Annual U.S. Import Information						
_	HTS Number	32061100					
	Brief Description	Pigments & preparations based on titanium dioxide containing 80 percent or more by weight off titanium dioxide calculated on the dry weight					
	Customs value of recent U.S. imports for consumption						
	Click for re det at on imports by source imports by tariff program or imports by tariff program or imports by district of entry or imports by statistical st	J.S. Customs	2015 imports (thousand dollars) \$ 403,631.4				
		Tariff Treat	ment				
	Beginning Effective Date (most recent da HTS item's tariff treatment changed)	10/31/2012					
	Ending Effective Date (date any part of the next scheduled for tariff treatment change	12/31/2050					
)	1st Unit of Quantity (Q1)		Kilograms				
	2nd Unit of Quantity (Q2)						
		MFN Text Rate	6%				
	2016 Normal Trade Relations (NTR) duty rate (formerly known as the Most Favored Nation (MFN) duty rate)	Duty calculation	(Ad Valorem Rate) times (Value)				
		Ad Valorem (percent of value) component	6%				
		Specific (per unit) component	\$0				
		Other duty component	\$0				
6		Binding Status	Bound in World Trade Organization				
		COL2 Text Rate	30%				
		Duty calculation	(Ad Valorem Rate) times (Value)				
	"Column 2" (non-NTR) duty rate (Applies to imports from a small number of countries that do not enjoy	Ad Valorem (percent of value) component	30%				
	NTR duty status)	Specific (per unit) component	\$0				
		Other duty component	\$0				
	Preferential (duty-free or re	educed rate) tariff	program applicability to this HTS item				

Status

GSP (Generalized System of

Preferences)

Countries

this item

Excluded from

GSP eligibility on

Eligible: code "A"

Tariff Database

- HTS Online Reference Tool
- Tariff Database
- Tariff Programs
- Tariff DataBase Tables 1997-2016

Trade by Geographic Regions
 Trade by Partner Country
 AVE Duties 1891-2015

- Future Tariffs Lookup
- World Tariff Sources

Other External Links

- Customs Rulings (CROSS)
- Order Data from Census
- Schedule B for Exports
- International Trade Data System

USITC Trade Database--Web Access

US imports for consumption at Customs value for HTS8 32061100:

by sources, in descending value of 2015 imports

2013	2014	2015		2014	2015		
thousand dallows		Percent	January-December		Percent change YTD2014- YTD2015		
	ousanu uona	13	of total	thousand dollars			
\$ 466,724.6	\$ 462,426.1	\$ 403,631.4	100.0%	\$ 462,426.1	\$ 403,631.4	-12.7%	
\$ 177,570.0	\$ 182,850.4	\$ 155,433.9	38.5%	\$ 182,850.4	\$ 155,433.9	-15.0%	
\$ 80,764.0	\$ 71,769.8	\$ 66,874.1	16.6%	\$ 71,769.8	\$ 66,874.1	-6.8%	
\$ 59,557.7	\$ 63,435.9	\$ 30,770.8	7.6%	\$ 63,435.9	\$ 30,770.8	-51.5%	
\$ 30,933.4	\$ 25,058.9	\$ 22,745.2	5.6%	\$ 25,058.9	\$ 22,745.2	-9.2%	
\$ 6,965.6	\$ 12,289.5	\$ 20,947.6	5.2%	\$ 12,289.5	\$ 20,947.6	70.5%	
\$ 11,193.5	\$ 11,634.6	\$ 20,102.0	5.0%	\$ 11,634.6	\$ 20,102.0	72.8%	
\$ 6,854.3	\$ 17,642.2	\$ 17,525.3	4.3%	\$ 17,642.2	\$ 17,525.3	-0.7%	
\$ 16,285.6	\$ 17,415.9	\$ 15,084.5	3.7%	\$ 17,415.9	\$ 15,084.5	-13.4%	
\$ 12,593.6	\$ 14,635.6	\$ 10,536.1	2.6%	\$ 14,635.6	\$ 10,536.1	-28.0%	
\$ 10,599.4	\$ 7,350.2	\$ 8,173.5	2.0%	\$ 7,350.2	\$ 8,173.5	11.2%	
\$ 439.0	\$ 264.2	\$ 5,754.5	1.4%	\$ 264.2	\$ 5,754.5	2,078.1%	
\$ 9,928.5	\$ 6,350.0	\$ 5,335.5	1.3%	\$ 6,350.0	\$ 5,335.5	-16.0%	
\$ E CCE 1	0.5,225.2	25,210.6	1.000	**,22**	0.5240.6	0.3%	
\$ 22,437.7	\$ 12,092.6	\$ 4,831.5	1.2%	\$ 12,092.6	\$ 4,831.5	-60.0%	
\$ 3,902.2	\$ 4,790.2	φ J,>U1.1	1.070	p 4,/90.2	\$ 5,901.1	-17.3%	
\$ 1,315.4	\$ 0.0	\$ 2,064.5	0.5%	\$ 0.0	\$ 2,064.5		
\$ 0.0	\$ 0.0	\$ 1,868.6	0.5%	\$ 0.0	\$ 1,868.6		
\$ 2,334.8	\$ 5,436.5	\$ 1,862.5	0.5%	\$ 5,436.5	\$ 1,862.5	-65.7%	
	th \$ 466,724.6 \$ 177,570.0 \$ 80,764.0 \$ 59,557.7 \$ 30,933.4 \$ 6,965.6 \$ 11,193.5 \$ 6,854.3 \$ 16,285.6 \$ 12,593.6 \$ 10,599.4 \$ 439.0 \$ 9,928.5 \$ 22,437.7 \$ 3,902.2 \$ 1,315.4 \$ 0.0	thousand dollar \$ 466,724.6 \$ 462,426.1 \$ 177,570.0 \$ 182,850.4 \$ 80,764.0 \$ 71,769.8 \$ 59,557.7 \$ 63,435.9 \$ 30,933.4 \$ 25,058.9 \$ 6,965.6 \$ 12,289.5 \$ 11,193.5 \$ 11,634.6 \$ 6,854.3 \$ 17,642.2 \$ 16,285.6 \$ 17,415.9 \$ 12,593.6 \$ 14,635.6 \$ 10,599.4 \$ 7,350.2 \$ 439.0 \$ 264.2 \$ 9,928.5 \$ 6,350.0 \$ 5,665.1 \$ 5,225.2 \$ 22,437.7 \$ 12,092.6 \$ 3,902.2 \$ 4,790.2 \$ 1,315.4 \$ 0.0 \$ 0.0 \$ 0.0	**Supersolve** **466,724.6** **\$466,724.6** **\$466,724.6** **\$466,724.6** **\$462,426.1** **\$403,631.4** **\$177,570.0** **\$182,850.4** **\$155,433.9** **\$66,874.1** **\$59,557.7** **\$63,435.9** **\$30,933.4** **\$25,058.9** **\$22,745.2** **\$6,965.6** **\$12,289.5** **\$20,947.6** **\$11,193.5** **\$11,634.6** **\$20,102.0** **\$6,854.3** **\$17,642.2** **\$17,525.3** **\$16,285.6** **\$17,415.9** **\$15,084.5** **\$12,593.6** *\$14,635.6** *\$10,536.1** *\$10,599.4** *\$7,350.2** *\$1,315.4** *\$0,928.5** *\$22,437.7** *\$12,092.6** *\$4,831.5** *\$3,902.2** *\$4,790.2** *\$3,901.1** *\$1,315.4** *\$0.0** *\$2,064.5** *\$0.0** *\$1,868.6**	-thousand dollars— Percent of total \$ 466,724.6 \$ 462,426.1 \$ 403,631.4 100.0% \$ 177,570.0 \$ 182,850.4 \$ 155,433.9 38.5% \$ 80,764.0 \$ 71,769.8 \$ 66,874.1 16.6% \$ 59,557.7 \$ 63,435.9 \$ 30,770.8 7.6% \$ 30,933.4 \$ 25,058.9 \$ 22,745.2 5.6% \$ 6,965.6 \$ 12,289.5 \$ 20,947.6 5.2% \$ 11,193.5 \$ 11,634.6 \$ 20,102.0 5.0% \$ 6,854.3 \$ 17,642.2 \$ 17,525.3 4.3% \$ 16,285.6 \$ 17,415.9 \$ 15,084.5 3.7% \$ 12,593.6 \$ 14,635.6 \$ 10,536.1 2.6% \$ 10,599.4 \$ 7,350.2 \$ 8,173.5 2.0% \$ 439.0 \$ 264.2 \$ 5,754.5 1.4% \$ 9,928.5 \$ 6,350.0 \$ 5,335.5 1.3% \$ 22,437.7 \$ 12,092.6 \$ 4,831.5 1.2% \$ 3,902.2 \$ 4,790.2 \$ 3,901.1 1.0% \$ 1,315.4 \$ 0.0	Thousand dollars— Percent of total January—Thousand \$ 466,724.6 \$ 462,426.1 \$ 403,631.4 100.0% \$ 462,426.1 \$ 177,570.0 \$ 182,850.4 \$ 155,433.9 38.5% \$ 182,850.4 \$ 80,764.0 \$ 71,769.8 \$ 66,874.1 16.6% \$ 71,769.8 \$ 59,557.7 \$ 63,435.9 \$ 30,770.8 7.6% \$ 63,435.9 \$ 30,933.4 \$ 25,058.9 \$ 22,745.2 5.6% \$ 25,058.9 \$ 6,965.6 \$ 12,289.5 \$ 20,947.6 5.2% \$ 12,289.5 \$ 11,193.5 \$ 11,634.6 \$ 20,102.0 5.0% \$ 11,634.6 \$ 6,854.3 \$ 17,642.2 \$ 17,525.3 4.3% \$ 17,642.2 \$ 16,285.6 \$ 17,415.9 \$ 15,084.5 3.7% \$ 17,415.9 \$ 12,593.6 \$ 14,635.6 \$ 10,536.1 2.6% \$ 14,635.6 \$ 10,599.4 \$ 7,350.2 \$ 8,173.5 2.0% \$ 7,350.2 \$ 439.0 \$ 264.2 \$ 5,754.5 1.4% \$ 264.2 \$ 9,928.5 \$ 6,3	Sample Percent of total Pe	





GSP-Eligible Imports: Underutilized in 2015

HTSUS & Product description	MFN Tariff	Total Imports	GSP Utilization Rate
9005.80.40: Optical telescopes, including monoculars	8%	\$4.6 m	28.5%
8536.50.90: Switches nesoi, for switching or making connections to or in electrical circuits, for a voltage not exceeding 1,000 V	2.7%	\$7.5 m	0%
9506.11.40: Skis, snow-skis (o/than cross-country)	2.6%	\$7.5 m	0%
3206.11.00: Pigments & preparations based on titanium dioxide containing 80 percent or more by weight off titanium dioxide calculated on the dry weight	6%	\$4.8 m	62.7%
6116.10.08: Other gloves, mittens and mitts, the foregoing specially designed for sports use, incl. ski and snowmobile gloves, mittens and mitts	2.8%	\$2.7 m	0%
8544.30.00: Insulated ignition wiring sets and other wiring sets of a kind used in vehicles, aircraft or ships	5%	\$1.2 m	0%
8108.90.60: Titanium, wrought nesoi	15%	\$1.6 m	50%




Export home décor and craft items duty-free under GSP

- Wood statues, bowls, boxes, furniture & tableware (3.2-10.9% MFN duty)
- Ceramic bowls and ornamental articles (6-9.8% MFN duty)
- Woven baskets and bags (3.5-10% MFN duty)
- Drawn & blown glass (up to 7.2% MFN duty)
- Carpets and rugs (2.7-6.8% MFN duty)
- Brass, beaded, silver & other jewelry (5-11% MFN duty)
- String & wind musical instruments (2.9-8.7% MFN duty)
- Wall-hangings & pillow/cushion covers (3.8% MFN duty)

GSP Success Story

2202.10.00

Waters, including mineral waters and aerated waters, containing added sugar or other sweetening matter or flavored



Identifying & Developing Potential U.S. Buyers

- Depends on size, sector, experience
- Understanding the US market
- What kind of relationship: agent, distributor, partner, joint venture
- Best leads: your own network!
- Trade shows

Petition Process to Add New Products

Product must not be excluded by statute (e.g., apparel)

Submit petition during Annual Review (next review begins in August 2016)

Provide the information required by the regulations

GSP General Information:

 https://ustr.gov/issue-areas/tradedevelopment/preferenceprograms/generalized-system-preference-gsp

U.S. Department of Homeland Security: Customs and Border Protection (CBP):

http://www.cbp.gov

U.S. Tariff Schedule:

- http://usitc.gov/tata/hts/bychapter/index.htm
- See esp. General Note 4.

U.S. Tariff Databases:

http://www.usitc.gov/tariff_affairs/tariff_databases.htm

U.S Consumer Product Safety Commission:

• http://www.cpsc.gov/businfo/faq.html

U.S. Food and Drug Administration:

• http://www.fda.gov/ForIndustry/FDABasicsforIndustry/default.htm

Questions on GSP?

- U.S. Embassy/Consulate Contact: Larry Pixa, PixaLD@state.gov
- USTR contact: gsp@ustr.eop.gov or + 1-202-395-6971

U.S. Food and Drug Administration:

• http://www.fda.gov/ForIndustry/FDABasicsforIndustry/default.htm

Questions on GSP?

• USTR contact: gsp@ustr.eop.gov or + 1-202-395-2974

